

Electric - Qmax 83 m<sup>3</sup>/h - 1383 l/min (365 USgpm) - Hmax 30 m (98 ft) Code: 8381064126



**Product Data** 

Suction port Threaded - 3" ISO 228 (BSP) Delivery port Threaded - 3" ISO 228 (BSP) Qmax 83 m<sup>3</sup>/h - 1383 l/min (365 USgpm) Hmax 30 m (98 ft) Solids handling 28 mm (1,1 ") Motor power 7,5 kW - 10 HP Motor type **IEC** standard Winding for inverters **Cast iron frame** Motor brand WEG W22 Premium Weight 131 ka

Indicative picture of the product

## Close-coupled self-priming centrifugal pump with electric motor

### **Characteristics**

The J series self-priming centrifugal pumps are used in applications where a rapid priming capacity is required from demanding suction heights combined with the ability to transfer and manage polluted fluids, dirty and abrasives with suspended large diameter solids. The system is based on an inspectable pump casing which also acts as a water tank allowing a first quick priming without auxiliary systems, simplifying management of the system and reducing the time for maintenance. Within the physically permitted suction height limits, J pumps are a more comfortable and reliable solution than submersible pumps and vertical submersed impeller pumps.

### Benefits

**1) Rapid self-priming** Without foot valve up to a height of 7.5 m (24.5 ft)

**2) High resistance** To abrasive liquids which are turbid and sandy

3) Semi-open impeller High thickness casting impact resistant

**4) Wear plate** Easily replaceable cast iron wear plate, front to the impeller

5) Easy maintenance

Removable front cover for direct access to the impeller

### Applications

#### Industry:

clean, dirty, sandy, muddy, neutral, alkaline, acidic liquids; low viscous petroleum products, solvents even if dirty; milk of lime, caustic soda; washing, cooling, recirculation, smoke scrubbing.

#### Treatment:

pumping polluted corrosive wastewater containing sand, mud or solids in suspension; dosing neutralizing liquids; pumping out settled sludge.

#### Naval:

loading and unloading; bilge pumping; washing, firefighting, stripping, sanitary duty and circulation.

#### Agriculture:

surface irrigation; liquid manure oxygenation; transfer and spraying liquid manure or fertilizers; distribution of liquid animal feed; transfer of wine must; washing.

Varisco S.r.I. has certified its Quality, Environment and Safety Management System in accordance with the requirements of the international standard ISO 9001-14001-45001, recognized by the Lloyd Register.

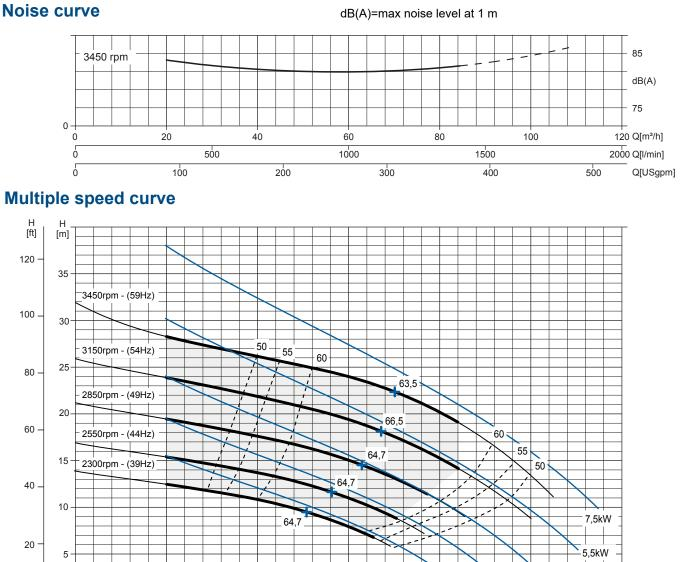
Data sheet: code 8381064126 © Varisco S.r.l. 2021



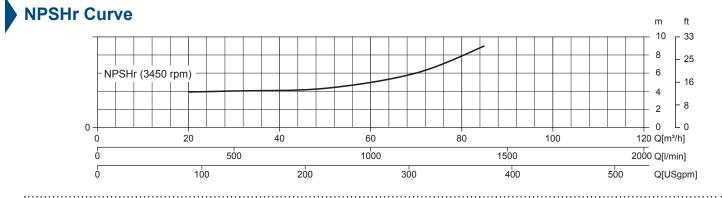
**Performance Curves** 

Test according to UNI EN ISO 9906 standard - level 2B Test liquid: clean water, density 1.000 kg/m<sup>3</sup> Spherical solids handling: D.28 mm (1,1 ")

Priming time 3.450 rpm: 26s from 1,5 m (5 ft) Installed power: 7,5 kW - 10 HP (3450 rpm)



4kW 2,2kW 3kW 0 0 20 80 120 Q[m³/h] 0 40 60 100 1000 2000 Q[l/min] ó 1500 5Ó0 0 100 200 300 400 500 Q[USgpm]



.....

Data sheet: code 8381064126 © Varisco S.r.l. 2021

### www.varisco.it



**TECHNICAL DATA** 

### Pump

•••

1 ump		
Pump model	J 3-140 G20	
Qmax [3,450 rpm]	83 m³/h - 1383 l/min (365 USgpm)	
Hmax [3,450 rpm]	30 m (98 ft)	
Suction port	Threaded - 3" ISO 228 (BSP)	
Delivery port	Threaded - 3" ISO 228 (BSP)	
Impeller type	Semi-open, 3 vanes	
Solids handling	28 mm (1,1 ")	
Casing	cast iron EN 1561 EN-GJL-200	
Impeller	cast iron EN 1561 EN-GJL-200	
Wear plate	cast iron EN 1561 EN-GJL-200	
Non-return valve	Check-valve, PTFE	
Shaft	Steel C45E EN 10083-2	
Mechanical seal	Silicon carbide / Silicon carbide	
Elastomers	PTFE	
Lubrication	Grease	

### Motor

Mains supply (Three-phase)	380 VD/660 VY ± 5%	400 VD/690 VY ± 10%	415 VD ± 5%	460 VD/800 VY ± 10%	480 VD/830 VY ± 5%
Frequency (Nominal speed)	50 Hz ± 3% / 2.900 rpm 60 Hz ± 3% / 3.450 rpm				
Absorbed current	14,4/8,27 A	14,1/8,18 A	13,9/8,02 A	12,4/7,14 A	12,2/7,05 A
Starting Current Is/In	8	8.5	9	9.4	9.4
Efficiency (100%)	90,1% ( IE3 )	90,3% ( IE3 )	90,3% ( IE3 )	90,2% ( IE3 )	90,2% ( IE3 )
Model	WEG W22 Premium				
Standards	IEC 60034-1				
Construction	cast iron, TEFC				
Mounting arrangement	IM 2001 B35				
No. poles	2				
Rated power	7,5 kW - 10 HP				
Degree of protection	IP55				
Markings	CE, UL, CSA, EAC				
Insulation class/Temperature	F/80°K				
Duty type	Continuous - S1 Variable - suitable for inverter use (30-60 Hz)				
Temperature sensors	PTC, available as option				

### Arrangement

······································	
Model	Close-coupled N
Dimensions	360 x 837 x 493 mm (14 x 33 x 19")
Painting	Polyurethan enamel, average thickness of 100 µm
Color	RAL 5010 blue (standard)
Features	Close-coupled with rigid coupling "N"
Height connection	0,3 m (12")

### Options

cod. 10042784
cod. 10042819
cod. 10008316
Available by 2021

### Weight

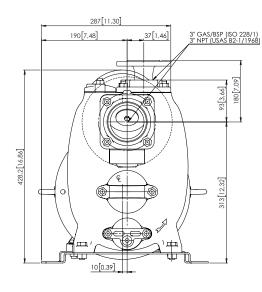
let	weight	

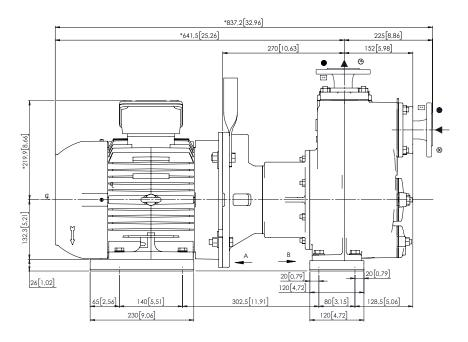
131 kg

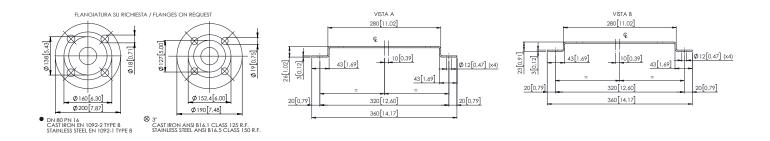


## DIMENSIONS

mm [in]







## PACKAGING DIMENSIONS

### Dimensions

•••••••••••••••••••••••••••••••••••••••	•••••••••••••••••••••••••••••••••••••••
JE 3-140 G20 NT22 (L x W x H mm)	720 x 270 x 480 + BOX
Gross weight (pump + packing)	141 kg

